

ICONARP

International Journal of Architecture and Planning

Received: 04.11.2022 Accepted: 03.05.2023 Volume 11, Issue 1/ Published: 27.06.2023 DOI: 10.15320/ICONARP.2023.251 E- ISSN: 2147-9380

Visibility and Globalization Levels of Architectural Firms under the Influence of Internet and Internationalization: A Speculative Research

Gizem Özkan Üstün * ¹⁰ Pınar Dinç Kalaycı ** ¹⁰



In a world dominated by the Internet, visibility is becoming increasingly important, and the visibility of architectural firms has also increased with the impact of internationalization. Architectural firms are increasing their visibility, both through the rapid dissemination of information provided by the Internet and by starting to use social media tools. This article explores the relationship between the visibility and the globalization of architectural firms in the year 2022. The article challenges the perception that all well-known/visible architectural firms can be global. The research has two time periods. (before and after 1985, the Internet Revolution). During the data collection phase, 20,942 architectural firms were scanned; a cluster of 522 firms in 49 different countries was formed: 10 different variables were studied in these firms. The 10 variables examined were determined according to the common and majority characteristics of the globalized architectural firms (44 firms) founded before 1985. The investigated variables enabled us to determine the globalization and visibility characteristics of the architectural firms founded after 1985. In the analysis phase, the firms were separated according to their countries (49 countries) and the levels of visibility and globalization were calculated by taking the averages. The levels of visibility and globalization were determined at three levels: low, medium, and high. Not every architectural firm with high visibility has a high level of globalization; it has been determined that every company with a high level of globalization is not visible enough and that there is no homogeneous relationship between globalization and visibility levels. The originality of the research lies in the use of Archdaily, which allows the scanning of 20,942 architectural firms, as a data source and the documentation of its data in 2022.

Keywords:

Archdaily, architectural firms, globalization, internet revolution, visibility

*Faculty of Architecture, Gazi University, Ankara, Turkiye. (Corresponding author)

E-mail: gizemozkanustun@gmail.com

**Faculty of Architecture, Gazi University, Ankara, Turkiye.

E-mail: pdinc@gazi.edu.tr

To cite this article: Üstün, G. Ö., Kalaycı P. D. (2023). Visibility and Globalization Levels of Architectural Firms Under the Influence of Internet and Internationalization: A Speculative Research. *ICONARP International Journal of Architecture and Planning*, 11 (1), 498-518. DOI: 10.15320/ICONARP.2023.251





INTRODUCTION

Changes often result in developing and staying far from permanence. The long-standing change / transformation of the world with the capitalist economic system continues unceasingly with the effect of globalization. Globalization has been mentioned extensively in the literature but does not have agreed / clear criteria. It transforms all the concepts with which it interacts. Economists, lawyers, sociologists, critics, urban planners, and architects still discuss its negative and positive effects. It is possible to question the realization level of globalization, an accepted tool of the dominant ideology / a tangible result in daily life.

"For me, architecture is a global issue. There is no ecological architecture, no intelligent architecture, no sustainable architecture—there is only good architecture. There are always problems we must not neglect; for example, energy, resources, costs, social aspects—one must always pay attention to all these." (Souto de Moura, 2011)

Architecture is both global in nature, as in the words of Souto de Moura, and has a structure that adapts and transforms to the globalized world. The acceleration of access to information has increased the speed of globalization and expanded its field. Being able to navigate in 3D environments thanks to advanced mapping methods, accessing architectural literature quickly, and following the architect's thoughts from all kinds of multimedia environments are today's developments. With all these developments, the "visibility" of architecture and architects has also increased. A global environment has emerged where everyone and everything is visible.

Considering the requirements of being global, it turns out that not everyone / everything that is visible is global. For example, from a global economic perspective, not all parts of the world have a global economy. As Knox and Taylor (1995: 6) stated, world cities are the centers where the economy is international, where information, telecommunications, commerce, and large corporations exist. World cities form nodal points for independent flows (economic, social, and cultural flows). In terms of visibility in the architectural media, for example, Apollo Architects & Associates has the highest number of projects (42) published on Archdaily in 2008, as cited by Cimadomo, García Rubio, and Shahdadpuri Aswani (2018). Although the number of projects followed in Archdaily has increased to 51 according to the 2022 data of Apollo, there is still no architectural production outside of Japan. In summary, the globalization spread worldwide may not be valid for all parts of the world, and everything visible may not be completely globalized.

The predictions and questions of this article, which questions the visibility-globalization relationship - dilemma, are as follows: Have the architectural firms opened after the Internet revolution become more globalized than those opened before the Internet revolution due to catching up with the period when globalization gained momentum? What



are the globalization and visibility levels of the companies established after the internet revolution? What are the qualifications of globalizing architectural firms? Since the concepts of globalization internationalization can be confused, there is a need to separate them in investigating these questions. To keep the scope of the research as comprehensive as possible, all the architectural firms listed on the Archdaily platform, one of the most famous architectural media tools, are browsed and studied. Globalization strategies of 44 global companies established before the Internet Revolution were determined, and other companies were examined according to these strategies and their visibility. After the data collection process, the comparative method was applied in the research as follows: Firstly, the globalization of the architectural firms established before and after the Internet Revolution was compared. Secondly, the architectural firms established after the Internet Revolution were categorized by countries; their level of globalization and visibility were compared. The study may be unique in analyzing the visibility and globalization of architectural firms listed on Archdaily and documenting data for 2022. In this context, this article first establishes a conceptual framework: the concepts of globalization, internationalization, the Internet, and visibility and their relationships are examined. Secondly, the globalization qualifications of architecture before and after the Internet Revolution are discussed. Subsequently, the research on the visibility of firms that carry out contemporary architectural practice in the contemporary world of high globalization is presented.

CONCEPTUAL FRAMEWORK

Investigation of the etymological origin of globalization indicated that globalization was first used in 1959 (Online Etymology Dictionary, 2022). In the literal definitions, the definition of economics is emphasized first. Secondly, it is emphasized that different cultures become similar (Oxford Learner's Dictionaries, 2022; Cambridge Dictionary, 2022). It is safe to state that Britannica's definition "to make (something) cover, involve, or affect the entire world" is the most comprehensive statement in this regard (The Britannica Dictionary, 2022).

Globalization means the new organizational form of capitalism created by the developments in technological and institutional structuring and the functioning of capital worldwide (Yirtici, 2002: 10). Giddens (1990: 63) defines globalization as a social process by considering events, relations, and circumstances. "Globalisation can thus be defined as the intensification of worldwide social relations which link distant localities in such a way that local happenings are shaped by events occurring many miles away and vice versa". According to Urry (1999: 103), the globalization that feeds capitalism is based on the developments related to technology, satellite, communication, travel, the increasing number of institutions and organizations, and the use of the international

language (English). All these definitions show that globalization is related to various concepts, such as society, economy, daily life, and commercial organization.

Jacobs (1969:38) states that cities did not grow independently of other cities throughout history without establishing relationships. Due to this situation observed in modern and pre-modern times, similar assumptions are made even for the pre-historic periods. In other words, the relationship between cities indicates development/growth. However, globalization started with modern periods and eventually, definitions of world-city or global city were needed for cities. The answer to why globalization started with the modern can be found in what Giddens (1990: 64) stated about the structure of modernity. "Modernity is inherently globalising-this is evident in some of the most basic characteristics of modern institutions, including particularly their disembeddedness and reflexivity." The nature of modernity, where the relationship with the local/traditional is broken, is suitable for creating a single character.

The factors that create globalization cannot be considered new. Capitalism has had dynamics to create this order for a long time (Calhoun, 2018: 34). The modern world system that constitutes today's economic system is defined in three periods: mercantile modernity (sixteenth and seventeenth centuries), industrial modernity (eighteenth and nineteenth centuries), and consumer modernity (twentieth and twenty-first centuries). However, in the current times, the broadest form of global corporations has been reached beyond the consumption modernity with the development of information and communication networks. Multinational companies developed global strategies in the 1970s and became 'transnational' and the largest 'global corporations' respectively, increasing the pace of globalization in the 21st century (Taylor, 2004: 11-12). Castells (2010: 17) states that a new era has started since the 1970s (information age). The characteristic of this age is 'action of knowledge upon knowledge'; this basis constitutes 'the space of flows'. In short, it is safe to mention that the rapid dissemination and continuous production of information thanks to communication technologies is the factor that creates the 'space of flows' defined by Castells. As the space of flows is formed, the formation of global networks causes the formation of global cities. To sum up, all these are the catalysts of globalization.

Since internationalization and globalization are closely related concepts, they may be interchangeable. However, it is necessary to emphasize the difference between them. The verb 'internationalize' is defined as "to make (something) involve or affect two or more countries" (The Britannica Dictionary, 2022). This concept, which emerged with the interaction between the two countries, cannot be synonymous with globalization. Being multinational, transnational, and finally defined globally results from this leap reaching beyond the pre-set borders.



Therefore, it can be stated that the concept of internationalization is covered by globalization and cannot exist without internationalization.

"We are in the epoch of simultaneity: we are in the epoch of juxtaposition, the epoch of the near and far, of the side-by-side, of the dispersed. We are at a moment, I believe, when our experience of the world is less that of a long life developing through time than that of a network that connects points and intersects with its own skein." (Foucault, 1994)

Media addiction creates the feeling that globalization is inevitable (Calhoun, 2018: 66). The fact that media tools now have both visual and auditory qualities increases this dependence on media. Considering the difference between the TV and Internet society will also provide a better understanding of the pace and expansion of globalization. The history of the Internet demonstrates the changes that occurred upon introducing the 'WorldWideWeb', which dates back to 1990, into daily life. Berners-Lee created the 'WorldWideWeb' in 1990, and Internet enthusiasts set up their websites quickly (Science Media Museum, 2020) is revolutionary. Access to the Internet provides independence from space and includes synchronicity. The nature of the Internet is the enormous impulse to globalization. Although the acceleration of information flow is an incredible innovation in TV-dominated times, it is a reality that TV is dependent on streaming provided. Since the transition to the Video on Demand (VoD) system, users have been able to access the desired content at any place and time. In other words, with the Internet and simultaneity, the infiltration of information into every stage of daily life has been ensured, which is the reason why the Internet is constantly expanding globality.

A globalizing structuring becomes visible due to its nature. But as the number of things the Internet makes visible worldwide increases, it becomes harder to distinguish what is global and what is not. The relationship between the global and the visible may vary depending on the location, event and area. It is clear that globalization has many factors, impulses, and results. It can be stated that it is multidimensional with its structure nourished from every field while adding new dimensions to every concept it combines. Global cities and the networks between them, along with people's participation in globalization at various scales, became one large network system by 2022. It is possible to create a perception that there is only one global world within this network system. In this multidimensional globality and increasing visibility, the position of architectural practice for 2022 becomes a debatable issue.

RESEARCH METHOD

An approach has been developed in this study to examine firms practicing contemporary architecture, considering the conceptual framework built on globalization, internationalization, the Internet, and visibility. This research was carried out on the Archdaily platform, where

the architect / architectural firms / projects / architectural literature are visible, and on the personal websites of the companies. Therefore, it is necessary to mention the content and the examined interface of Archdaily, one of the leading architecture platforms that emerged as a blog / magazine in 2006 but has been updated over time. According to the data 2020, the website, which reaches 13.6 million monthly visitors, is widely used by architects and architecture students (Petit & Infante, 2020). The platform provides many themes and there are many options, from projects to companies and news. Archdaily works like a machine that ensures architecture's visibility and the production of publications about architecture, creating an extensive database (Figure 1).

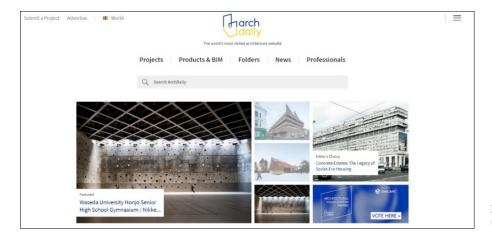


Figure 1. Archdaily Homepage (Archdaily, 2022)

After the latest updates, Archdaily has started to show the profile of architects, which can be accessed from the 'professionals' section. It is possible to say that Archdaily, which provides the opportunity to follow, send messages, and watch / save shares like on Instagram or Facebook platforms, works as the social media of architects. According to Cimadomo et al. (2018), it could be estimated that architectural firms are regular users of Archdaily. In the mentioned social media platforms; numbers, in other words, visibility, are significant. Millions of people also follow the pages of architectural firms on Archdaily. In this context, it can be stated that the platform has a structure that serves visibility.



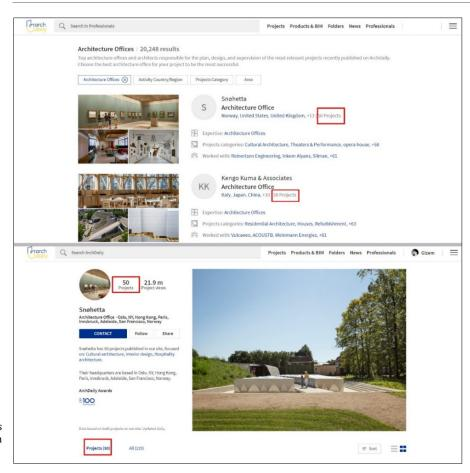


Figure 2. Architecture Firms Interface on Archdaily Platform (Archdaily, 2022)

When the 'professionals' tab is selected in Archdaily, 'expertise', 'activity country / region', 'projects category', and 'area categories' can be opened. The research conducted by selecting only the architectural offices showed 19,126 architectural firms in October 2021, 20,216 in May 2022, and 20,942 architectural firms in September 2022. On a daily basis, the number is updated, and accounts of new architectural firms are created. There are 100 different country filters in the 'Activity country / region' category. The list of architectural firms includes the firm's name, office locations, and the number of published projects. It is possible to access all the articles / contents written about the selected architectural firm, except for the projects (Figure 2).

During the research period, 20,942 architectural firms constituted the most extensive repository used within the research. The data collection phase and then the analysis phase of the collected data to perform division into clusters will help explain the research method.

Data Collection Phase Status definition

To facilitate the scanning, 100 country categories offered by Archdaily were used. The following was applied to the screening of 20,942 architectural firms:

- Only architectural firms were selected. Firms that only worked on interior architecture or urban design projects were eliminated.
 - Countries were selected in alphabetical order.
- Firms with less than 10 projects in Archdaily were eliminated. The accounts of companies with ten or more projects were accessed.
- A dataset in which the establishment years of the companies and the number of existing projects on Archdaily are listed was created.

A total of 522 companies were listed in 49 countries. In the list, 392 companies were established in 1985, and later; 72 companies established before 1985 were identified. The establishment year of 58 companies could not be found.

Limitations in the data collection phase can be listed as follows:

- 1. Globalization studies worldwide are not carried out over changing country borders but through cities with globalized economies. However, since this research was limited to the Archdaily platform, 100 country categories were researched.
- 2. It has been stated in the previous sections that 1990 was the year the Internet entered daily life. Comparisons were made between companies born in the internet age and companies established before. However, the distinction was made in 1985 instead of 1990 because it was thought that 5-year-old architectural firms would be new and easily adapted to the Internet Revolution.
- 3. There have been 39 different architects who have won the Pritzker Architecture Prize since 1985. With this research method, firms of 39 architects were examined. However, they are not included in the calculations. This is because it is not logical to question the globality and visibility of the global and most prestigious architectural firms.
- 4. There are more offices in Archdaily whose establishment date is marked after the Internet Revolution than previously established offices. Since this research was limited to the Archdaily platform only, it was not necessary to take an equal number of samples from both date ranges. Only the result from the date ranges was evaluated.

Feature detection

As the article aimed to discuss the relationship between visibility and globalization, it was necessary to collect more information about the characteristics of firms.

In 2022, social media occupied a prominent place in daily life. The widely used social media platforms, which initially allowed the creation of personal accounts, have been updated to allow the opening of corporate accounts. The visibility of a corporate company in social media accounts provides advertising. Increasing visibility and having many followers are the goals arising from the nature of social media environments. Tags, various ways of sharing, being online, number of followers, registrations, and likes all serve the purpose of visibility. Being



included in these networks means being in a global network. Their visibility on Archdaily is based on the number of projects only. The reason for this is the information written in the interface encountered in Archdaily when the 'professionals' tab is clicked. After the statement 'Find the right team of professionals for your project to be the most successful', the companies are listed. Therefore, it is clear that the first company that anyone will apply to when looking for the right place for their project will be a company conducting numerous projects.

The globalization-related position of architectural firms in 2002 was discussed by Knox and Taylor (2005) who, in their research examining the globalization of architectural practice through architectural firms, examined the extent to which architectural practice adopted globalization within the network formed by globalized world cities in 2002. They found that architectural firms globalized more slowly than firms with giant economies in world cities. Knox and Taylor (2005) explained the globalization strategies which were observed in architecture in 4 essential items:

- 1. Client focus
- 2. Location-independent, uninterrupted service
- 3. Ability to establish a relationship between the local and the global: To be able to produce global solutions by using the knowledge of the local
 - 4. Ability to offer services packages other than architectural services

Companies may have their own different strategies in many different areas, such as growth and product/service development. However, the strategies that serve the purpose of globalization in the 21st century are similar. To understand whether the strategies determined by Knox and Taylor are valid in 2022, globalized firms that were established in the 20th century and still continue their architectural practices were researched. Forty four different global architectural firms¹, out of 72 established between 1905 and 1984 were examined in detail. The equivalents of four items explained by Knox and Taylor in the architectural practice examined in 2022 are respectively as follows:

Focusing on customers' wishes is common in architecture, like many elements and processes commodified with capitalism. Being customeroriented is no longer an element that these companies especially emphasize since it has become an accepted and expected phenomenon. The act of providing an uninterrupted service has become entirely accustomed to the remote working order during the global epidemic (pandemic). Remote working methods are used in production and service process and continue developing. The benefit to be gained from the knowledge of the local, reflection on the context, the connection between the local and the new are specified as jury criteria in many architectural competitions². Mennan (1999) emphasized that the differentiation of information access channels and storage methods made global development faster than in the industrial period. The structuring caused by today's epistemological framework creates an environment where the

¹ Gmp Architekten, WAA (Wiel Arets Architects), Richard Meier & Partners, Grimshaw, Pelli Clarke Pelli Architects, HOK, Olson Kundig, NBBJ, KPF, Diller Scofidio + Renfro, Skidmore & Merrill Owings (SOM), CannonDesign, Gensler, Goettsch Partners, Safdie Architects, GBBN, Steven Holl Architects, Sasaki (Hideo Sasaki), WilkinsonEyre, Woods Bagot, Coop Himmelb(l)au, Philippe Samyn and Partners, Foster + Partners, Sheppard Robson, BDP, Feilden Clegg Bradley Studios, Marcio Kogan, Henning Larsen, C.F. Møller, OOPEAA, Arte Charpentier, Mecanoo, Alberto Campo Baeza, Ricardo Bofill, IDOM, White Arkitekter, Sweco Architects, Renzo Piano Building Workshop, HIBINOSEKKEI, Tadao Ando Architect & Associates, Sordo Madaleno Arquitectos, LEGORRETA, Nordic Office of Architecture, ONG&ONG Pte Ltd.

² For example, in The Architizer / The 10th Annual A+Awards jury criteria (Architizer A+Awards, 2022), the desire was to bring a new and contemporary interpretation to the existing typology and to consider the relation of projects with the 'local context' in the RIBA Awards application 2022: Iurv announcement (RIBA Awards, 2022).

DOI: 10.15320/ICONARP.2023.251

boundaries of disciplines are mixed with each other, resulting in transdisciplinary relations. It is inevitable for architecture to become multidisciplinary in a world where transdisciplinary is discussed. Therefore, companies cannot be expected to be limited to serving only in the field of architecture. For the ability to engage in multidimensional discussions in the multidimensional world, a multidisciplinary approach is required. In short, the items stated by Knox and Taylor are the characteristics of companies that continue their professional practice in 2022. The characteristics of 44 companies along with other observed common features have been updated and transferred to Table 1.

Table 1. Globalizing architectural firm qualifications

Characteristics observed in the	Descriptions
majority of globalizing architectural firms	
Customer centricity	In the majority of companies, there is an emphasis on being customer-centricity.
Establishing a relationship between the local and the global Being multidisciplinary	It stands out as a jury criterion in most of the competitions won by the companies. The majority of companies emphasize that they provide different services other than architecture.
Developing discourse on global issues	It is observed that most companies emphasize globality on their websites and underline current world problems (such as ecology, and sustainability).
Having multiple offices	Most have multiple offices, but there are exceptions. (See Marcio Kogan (Studiomk27, 2022).
Qualities observed in all globalizing architectural firms	Descriptions
Project production worldwide	Most companies show that they produce in different locations on world maps in their promotions. It is observed that all of them produce on at least three continents.
Achieving international awards + achievements	All companies emphasize the international awards they have won in their promotions.
Producing in the written /digital publications Being mentioned in the written /digital media	All companies have printed publications; they advertise/sell these publications. All of the companies advertise the publications written about them by others. Also, most offices have video/film releases apart from their written ones. (See Gmp Architekten (GMP, 2022), Legorreta (Legorreta, 2022).
Being visible on social media networks	It can be observed that all globalized architecture firms are present on various social media networks (such as Instagram, Facebook, and Linkedin). It is also possible to watch them on websites (Archdaily, Archello). Being accessible and up-to-date is what this environment provides.

Popularized digital architecture platforms make well-known projects, firms, or architects visible and make the lesser-known ones stand out (Cimadomo et al., 2018). Being able to access the visuals and information of architectural productions, the discourses and approaches of architects

faster than before, independent of space, may lead to the thought that all of them are globalized. However, whether each architectural firm with high visibility fulfills the abovementioned criteria can be investigated. Moreover, whether each architectural firm with high visibility provides the qualifications specified in Table 1 can also be investigated. The method of determining the characteristics of the rest of the data (architectural offices established after 1985) was decided according to the characteristics in Table 1 (the first three items were collected in the first stage).

- 1. The country where the companies are located (if there is more than one office, the location of the headquarter has been determined.)
 - 2. Year of foundation
 - 3. Number of projects published on Archdaily
 - 4. Number of company offices
 - 5. Existence of customer-oriented discourses on global problems
 - 6. Whether they provide multidisciplinary services
 - 7. Locations of the projects they produce
 - 8. International / national award and achievement status
 - 9. Status of website and social media
 - 10. Presence of publications about themselves and about others

Analysis Phase

The list of information collected about the companies was created by dividing them into country categories. Analyzes were performed on this information. Certain limitations were presented in calculating the globalization score. What was mainly observed in the characteristics of companies established before 1985 and known to be globalized was also observed mostly in companies established after 1985. For example, it has been observed that a company that manufactures worldwide and has achieved international visibility with its awards has only one office. Therefore, the characteristics observed in all globalizing companies are based on Table 1, and the companies with all these characteristics are considered globalized. How many architectural firms established before and after 1985 became global was reflected.

After this general comparison, the relationship between globalization and visibility levels of architectural firms established in the Internet era was compared.³ While calculating the visibility score, all companies in the list with and without global qualifications were considered. Separate scores are created for each country. For example, if five companies appeared on Archdaily in a country, the number of projects published on Archdaily by five different companies was added up; the average was calculated by dividing the total number by the number of firms. The resulting number was considered as the visibility score. All visibility scores were then summed, and the visibility score for each country was divided by the total score and multiplied by 100. In other words, the visibility percentage was calculated separately for each country. This

3 It may not be correct to discuss the visibility of globalized companies established before $198\hat{5}$ and compare them with those established after 1985. The 44 visible architecture firms in question have already been visible for a long time, and discussing their visibility on Archdaily may be unrealistic. The qualities of these companies, which are known to be global, researched were in the companies established after the Internet, and it was investigated whether each visible company had global characteristics.



gave the lowest (0.85) and highest (4.36) values, as shown in Table 5. Three equal intervals were created between these values: low, medium, and high visibility levels were thus determined (Table 2).

Table 2. Visibility level ranges

Low Level	Medium Level	High Level
0.85 - 2.01	2.02 - 3.18	3.19 - 4.36

The projects of all the companies researched were examined, and whether they were produced worldwide was understood. At the same time, whether the awards they won were national or international was also investigated. Offices that produce projects in at least 3 continents and more are producing worldwide; those which manufacture in their own country or two continents were accepted non-worldwide. These two attributes did not affect the score, as all companies were involved in at least 1 written or digital publication and all had social media accounts. The equation for the globalization score is as follows:

Number of offices that produce projects worldwide and have international awards = x; Number of offices that produce projects worldwide and have national awards = y; Number of offices that produce non-worldwide projects and have international awards = z; Number of offices that produce non-worldwide projects and have national awards = t

$$\frac{x/x+y+z+t}{100}$$

The resulting scores were calculated separately for each country. The globalization score for each country was then divided by the total score and multiplied by 100. In other words, the globalization percentage was calculated separately for each country. This produced the lowest (0) and highest (4.93) values, as shown in Table 5. Three equal intervals were created between these values: low, medium, and high levels of globalization (Table 3).

Table 3. Globality level ranges

Low Level	Medium Level	High Level
0.00 - 1.64	1.65 - 3.29	3.30 - 4.93

FINDINGS

The findings obtained as a result of the research are presented in this section. Of the architectural firms, 61% established in or before 1984 and listed on Archdaily were globalized. Moreover, 22% of architectural firms established in 1985 and later became globalized. The number of companies after the internet revolution was about 5 times more than before (Table 4).



Table 4. Globalization percentages of architectural firms on Archdaily

Date range	Total number of firms	Worldwide and international award- winning	Others	Globalization percentage
Before 1985	72	44	28	61%
After 1985	392	86	293	22%

Visibility scores and globalization percentages can be compared in the analysis list, where 49 countries are listed alphabetically. The list (Figure 3) is of architectural offices established in 1985 and later. 4 It is necessary to examine the globalization strategies by checking the general list⁵ of 522 companies created through Archdaily and the list in Figure 3 together:

- 1. Number of firm offices: Among 127 globalized companies, 63 had offices in different countries. Of them, 34 were established after 1985. However, an example had more than one office even though it has never been globalized. In Belgium, B2Ai had three separate offices. However, all offices were in the same country. Except for Belgium, it produced projects only in China. The architecture firm of Allford Hall Monaghan Morris in the UK and the SmithGroup in the USA had different offices within the country and were not globalized. In Brazil, SPBR Arquitetos produced projects worldwide; it had international successes and only one office. It is an example that was able to produce projects in different geographies without increasing the number of offices, and there were other examples, albeit few. Sordo Madaleno Arquitectos, founded in Mexico in 1937, is an example that had a single office but was globalized. Kokaistudios in China, Dorte Mandrup in Denmark, Manuelle Gautrand Architecture and ANMA in France, Rintala Eggertsson Architects in Norway, and KWK PROMES in Poland also had a single headquarter despite their globalization.
- 2. Developing a discourse on global issues and being customeroriented: The publications and websites of the vast majority of globalized companies contain discourses on globalism and global issues. At the same time, they emphasize being customer-oriented. This is the impression obtained from the globalized ones among 522 companies. For example, BIG's United Nations Global Compact Report named 'COP 2020 Global Compact BIG—Bjarke Ingels Group' published in 2021, shows their approach to many global problems from climate crisis to discrimination (BIG, 2021: 1-27). On its website, the firm Snøhetta highlights the contribution of working globally to the designer. They state that cultural and economic knowledge can be acquired by globalizing (Snøhetta,
- 3. Whether they provide multidisciplinary services: What is observed in offices in both periods studied is that most offices, whether globalized or not, provide services other than architecture (such as interior

- 4 Only this list is presented because the research focuses on the increase in visibility after the Internet revolution and the dilemma between globalization and visibility.
- ⁵ The general list contains a total of 27 pages of raw data. Therefore, it is not shown in the article. Instead, lists are shown where raw data is analyzed.

⁶ The criterion for producing a worldwide project has been determined as at least three continents. Knox and Taylor (2005) also focus on project production in at least three continents; they state that it has commonplace for become companies to produce projects in two continents.

DOI: 10.15320/ICONARP.2023.251

architecture, lighting, urban design, furniture design, product design, graphic design, brand design). However, those that turned into buildingconstruction companies other than architecture mainly are the ones which became globalized before 1985, and these companies provide service in the form of service packages.

- 4. Worldwide project production⁶: Out of 522 architectural firms, 232 produced projects only within the country where they were founded. Furthermore, 163 companies produced projects outside the country's borders, and they could not spread to the world.
- 5. International awards + achievements: All companies that produced projects worldwide had international awards and achievements. Out of 395 non-worldwide companies in Archdaily, 101 had national awards. Among the companies established after 1985, 160 non-globalized companies had international awards.
- 6. Being visible in social media networks: As an architectural media, Archdaily works like an architectural social media, as can be seen in Figure 2. It is essential for all companies researched to be listed on Archdaily. Presumably, these architectural firms use Archdaily regularly. Apart from this, many companies add Instagram and Linkedin addresses to the 'contact' tab along with their websites.
- 7. Producing / being mentioned in the written / digital media: There are publications written about all offices determined to be globalized. selections were accepted as the Most of them have their own publications.⁷

⁷ In this study, the companies' monographs and annual project publications they produced.

Aı	rgentina	globalization percentage	0 %	-	Australia	globaliza	tion 4		Austria	globaliza percenta	tion 20
h	global global	Location	70		global non- global	percent:		8	global global	Los	
visibility	- 14	worldwide nor world	vide	visibility	15.5 16.09	worldwide	non- worldwide	visibility	13 14.8	worldwide	non- worldwide
rds	International	0 0		ş	International	1	18	spun	International	1	5
Awards	local	0 4		Awards	local	0	4	Awards	local	0	0
1	Belgium	globalization percentage	0 %		Brazil	globalizat percenta	ge %		Canada	globaliza percents	ige %
visibility score	global non- global - 14.4	Location worldwide non	_	visibility	global global	Loca		visibility score	global global	Loca	
_	- 14.4 International	worldwide non worldw	ide	visi	- 14 International	worldwide 2	non- worldwide		10 16.07	worldwide	non- worldwide
Awards	local	0 6	-	Awards	local	4 (1*)	4	Awards	local	0	8 (3*)
	Chile	globalization percentage	0 %		China	globaliza percents	tion 11		Colombia	globalizat percenta	ion 0 ge %
È.	global non-	Location Location	74	è.	global global	Loca		Δi .	global global	Loc	
visibility score	- 11.6	worldwide no world	n+ wide	visibility score	19.75 15.93	worldwide	non- worldwide	visibility	- 17	worldwide	non- worldwide
Awards	International	0 2		Awards	International	4	18	Awards	International	0	1
Awı	local	0 3 ((*)	Aw	local	0	11 (2*)	Awi	local	0	(1*)
(Costa Rika	globalization percentage	0 %		Crotia	globalizat percenta	ge %	Cz	ech Republic	globaliza percent	age %
visibility	global global	Location		visibility	global global		ation	visibility	global global	Loc	
visil	- 16	_	lwide	visi	- 15 International	worldwide	non- worldwide	visi	- 10	worldwide	non- worldwide
Awards	International	0		Awards	International	0	1	Awards	International	0	0
			ᆜ								
	Denmark	globalization percentage	55 %		Finland	globalizat percenta	ge %		France	globaliza percent	age %
visibility score	global global	Location		visibility	global non- global		stion	ellity	global global	Loca	ition
visi	24.8 14.75	work	on- dwide	visil	- 17	worldwide	non- worldwide	visibility	10.8 12.88	worldwide	non- worldwide
Awards	International		1	Awards	International	0	(1*)	Awards	International	5	7 9 (1*)
	Germany	globalization	75		Greece	globali			celand	globalizatio	
_		percentage Location	%			percei	ntage %	<u> </u>	non-	percentag	e %
visibility score	global global	worldwide	ion-	visibility	global global	worldwide	non-	visibility	global global - 10	worldwide	non- worldwide
_	International	6	ldwide 1		International	0	worldwide 1		International	worldwide 0	worldwide 0
Awards	local	0	1	Awards	local	0	0	Awards	local	0	1
	India	globalization percentage	0 %		Ireland	globalizat percenta	tion 0		Israel	globalizati percentag	on 0
visibility	global non- global	Location		visibility score	global global	Loc	ation	visibility	global global	Loca	
visi	- 12.69	_	don- ldwide	visil	- 38	worldwide	non- worldwide	visil	- 38	worldwide	non- worldwide
Awards	International	0 5	7 (1*)	Awards	International	0	0	Awards	International	0	0
\vdash	Italy	globalization	40		Japan	globalizat	ion 19	\Box	Latvia	globali	zation 0
ъ	global non-	percentage Location	%		global non-	percenta Loc	ge % ation		non-	percer	ntage %
visibility score	13 17.33	worldwide r	on- dwide	visibility	27.66 15.4	worldwide	non- worldwide	visibility	global global	worldwide	non- worldwide
uds	International		5	ş	International	6	15		International	0	1
Awards	local	0 (l*)	Awards	local	0	7 (3*)	Awards	local	0	0
											-

Figure 3. Analysis of the Relationship Between the Globalization and the Visibility After 1985. (*No awards.)

ICONARP - Volume 11, Issue 1 / Published: 27.06.2023

40									
I	ithuania	globalization 0 percentage %	L	uxembourg	globalization 0 percentage %		Mexico	globalizati percentas	on 21 te %
e lity	global non- global	Location	À,	global non- global	Location	e lit	global non- global	Loca	tion
visibility	- 13	worldwide non- worldwide	visibility	- 10	worldwide non- worldwide	visibility	14.66 12.72	worldwide	non- worldwide
sp.	International	0 0	- 5	International	0 0	ř	International	3	3
Awards	local	0 (1*)	Awards	local	0 1	Awards	local	0	3 (5*)
N	New Zeland	globalization 0 percentage %		Norwey	globalization 40 percentage %		Poland	globaliza percent	ation 50
illity is	global non- global	Location	a littà	global non- global	Location	s III	global non- global	Loc	ation
visibility score	- 16.66	worldwide non- worldwide	visibility	33 18.33	worldwide non- worldwide	visibility	16 14	worldwide	non- worldwide
é	International	0 2	Awards	International	2 1	\$P	International	1	0
Awards	local	0 (1*)	\	local	0 2	Awards	local	0	1
F	Portugal	globalization 8 percentage %	1	Russia	globalization 0 percentage %		Singapore	globalizat percenta	ion 17 ge %
e Bity	global global	Location	e e	global non-	Location	e Biry	global non- global	Loc	ation
visibility	17 15.36	worldwide non- worldwide	visibility	- 16.66	worldwide non- worldwide	visibility	12 29.4	worldwide	non- worldwide
á	International	1 6	-	International	0 2	é	International	1	5
Awards	local	0 2 (3*)	Awards	local	0 (1*)	Awards	local	0	0
	Slovenia	globalization 40 percentage %	So	uth Africa	globalization 100 percentage %	s	outh Korea	globaliz percen	ation 12
e lity	global non-	Location	e lity	global non-	Location	e lity	global non- global	Lo	cation
visibility	22.5 11.33	worldwide non- worldwide	visibility	43 -	worldwide non- worldwide	visibility	21 14	worldwide	non- worldwide
ş	International	2 1	É	International	1 0	ş	International	1	4
A S		1							
Awards	local	0 2	Awards	local	0 0	Awards	local	0	2 (1*)
*	Spain		*	local			local witzerland	globaliz:	ation 46
	Spain			Sweden		S		globaliz: percent	ation 46
visibility Aw	Spain	globalization 37 percentage % Location	visibility An	Sweden	globalization 50 percentage % Location		witzerland	globaliz: percent	ation 46 gage % ation
visibility score	Spain Spain global global	globalization 37 percentage % Location	visibility	Sweden non-global	globalization 50 percentage % Location	visibility score	witzerland	globaliz: percent Loc	ation 46 tage %
	Spain global non-global 14.22 13	globalization 37 percentage % Location worldwide non-worldwide		Sweden global non- global global 10 21	globalization 50 percentage % Location worldwide non-worldwide	S	witzerland global non- global global 13.16 11.42	globaliz: percent Loc worldwide	ation 46 age % ation non- worldwide
Awards visibility score	Spain global non- global 14.22 13 International local	globalization 37 percentage % Location worldwide non-westdwide 9 13 0 (2*)	Avards visibility score	Sweden global non- global 10 21 International Iocal	globalization 50 percentage % Location non- worldwide non- worldwide 1 1 0 0	Awards visibility score	witzerland global global global 13.16 11.42 International local	globaliz: percent Loc worldwide 6 0	ation 46 tage % ation non-worldwide 1 4 (2*)
Awards visibility score	Spain global non- global 14.22 I3 International local Taiwan	globalization 37 percentage % Location worldwide non- worldwide 9 13	Awards visibility score	Sweden global non- global 10 21 International local Thailand	globalization 50 percentage % Location worldwide non-worldwide 1 1	Awards visibility score	witzerland global global 13.16 11.42 International local	globaliz: percent Loc worldwide 6 0 globaliz: percent	ation 46 age % ation non-worldwide 1 4 (2*)
Awards visibility score	Spain global non- global 14.22 13 International local	globalization 37 percentage % % % %	Awards visibility score	Sweden slobal non- slobal 10 21 International local Independent non- slobal global	globalization 50 percentage % Location worldwide non-worldwide 1 1 0 0 globalization 0 percentage % Location	Awards visibility score	global global global 13.16 11.42 International local local global globa	globalizz percent Loc worldwide 6 0 globalizz percent Loc	ation 46 % are % ation non-worldwide 1 4 (2*) ation 39 age % ation
visibility Awards visibility score score	Spain global global 14.22 13 International local Taiwan global global global	globalization 37 96 Location	Avards visibility score	Sweden global non- global 10 21 International local Thailand global global - 12.54	globalization 50 percentage 96 Location worldwide non-worldwide worldwide 1 1 1 0 0 0 globalization percentage 96 Location worldwide non-worldwide non-worldwide non-worldwide non-worldwide non-worldwide non-worldwide section 1 1 1 1 1 1 1 1 1 1 1 1 1 1 1 1 1 1 1	Awards visibility score	global global global laternational local se Netherlands	globalizz percent Loc worldwide globaliz percent Loc worldwide	ation 46 % ation non-worldwide 1 4 (2*) ation 39 96 ation non-worldwide
visibility Awards visibility score score	Spain global global 14.22 13 International local Taiwan global global - 13	globalization 37 percentage % % % %	visibility Awards visibility Awards score	Sweden global non- global plobal 10 21 International local International non- global non- global global - 12.54 International local	globalization 50 percentage % Location worldwide non-worldwide 1 1 0 0 globalization 0 percentage % Location	visibility visibility average visibility score The	global global statement on a stateme	globalizz percent Loc worldwide 6 0 globalizz percent Loc worldwide 7	ation 96 % ation non-worldwide 1 4 (2*) ation 39 age % ation non-worldwide 5
Awards visibility score	Spain global global 14.22 13 International local Taiwan global global global - 13 International local	globalization 37 percentage % % % %	Awards visibility score	Sweden stool non- stool plobal 10 21 International local Independent International In	globalization S0 percentage % Location worldwide non-worldwide 1 1 0 0	Avards viability score score	global global 13.16 11.42 International local local	globalizaren perceni Loco worldwide 6 0 globalizaren Lec worldwide 7 0	non-worldwide 1 4 (2*) ation 39 96 ation non-worldwide 5 5 (1*)
Awards visibility Awards risibility score	Spain global global 14.22 13 International local Taiwan global global global - 13 International local Turkey	globalization 37	visibility Awards visibility Awards score	Sweden global non- global plobal 10 21 International local International non- global non- global global - 12.54 International local	globalization 50 96 Location worldwide non-worldwide 1 1 0 0 globalization 0 percentage % Location worldwide non-worldwide non-worldwide 0 6 0 1 (4*)	Avards viability score score	global global global laternational local laternational global glo	globalizz perceni Loc worldwide 6 0 globalizz perceni Loc worldwide 7 0 globalizz perceni	ation 46 96 ation non-worldwide 1 4 (2*) ation 39 age 9% ation non-worldwide 5 5 (1*) tition 54 age 9% 9% 36 36 37 37 37 37 37 37
Awards visibility Awards risibility score	Spain global global 14.22 13 International local Taiwan Global global global - 13 International local Turkey global global global global global global global global	globalization 37 96 1001 10	Awards visibality Awards visibality Awards score	Sweden plobal non- plobal plobal International local International International	globalization 50 percentage % Location worldwide non-worldwide 1 1 0 0 globalization 0 percentage % Location worldwide mon-worldwide mon-worldwide 0 6 0 1 (4*) globalization 0 percentage % Location 0	So Single Source	global global global special plobal global global special spec	globalizz globalizz globalizz globalizz globalizz globalizz columns globalizz globaliz columns globaliz columns globaliz percent Loc.	1 1 1 1 1 1 1 1 1 1
visibility Awards visibility score score	Spain global global global 14.22 13 International local Taiwan global global global International Tarkey global global global International Iocal	globalization 37 96 10 10 10 10 10 10 10 1	visibility Awards visibility Awards score	Sweden global non- global plobal 10 21 International local local local local global global	globalization 50 percentage 96 Location worldwide non- worldwide non- globalization 0 percentage 96 Location worldwide non- percentage 96 Location 0 percentage 96 Location 0 percentage 96	Avards viability score score	global global global steemational local school global global special school global global school glo	globalizz percent Loc worldwide globaliz percent Loc worldwide 7 0 globaliz percent Loc worldwide worldwide worldwide worldwide	1 4 (2*)
vicibility Kore Score Score	Spain global global global 14.22 13 International local Taiwan global global global - 13 International Local Turkey global global global International Local	globalization 37 96 Location worldwide mon-worldwide	visibility Avards visibility Awards visibility score	Sweden plobal non- plobal plobal International local Thailand global global jobal global global global jobal global sternational local jobal sternational local jobal sternational sternational sternational sternational sternational sternational sternational sternational sternational sternational sternational sternational sternational sternational sternational sternational sternational sternational sternational sternational sternational sterna	globalization 50 percentage 96 Location globalization portugation portugation portugation portugation percentage 96 Location globalization percentage 96 Location portugation portugation portugation portugation portugation percentage 96 Location percentage 96 Location percentage 96 Location percentage 96 Location 1	Avishility stores access a second and a second access a second	global global II.42 International Iocal Postberlands Postberlands Postberlands Postberlands Postberlands Postberlands International global global global global global global International Iocal I	globalizz percent Loc worldwide globalizz percent Loc worldwide 7 0 globalizz percent Loc worldwide 6 globalizz percent Loc worldwide	
Awards visibility Awards risibility score	Spain global global global 14.22 13 International local Taiwan global global global International Tarkey global global global International Iocal	globalization 37 96 10 10 10 10 10 10 10 1	Awards visibality Awards visibality Awards score	Sweden global non- global plobal 10 21 International local local local local global global	globalization 50 percentage 96 Location worldwide non- worldwide non- globalization 0 percentage 96 Location worldwide non- percentage 96 Location 0 percentage 96 Location 0 percentage 96	So Single Source	global global global steemational local school global global special school global global school glo	globalizz percent Loc worldwide globaliz percent Loc worldwide 7 0 globaliz percent Loc worldwide worldwide worldwide worldwide	1 4 (2*)
Awards vichility Awards vichility Awards score	Spain global global global 14.22 13 International local Taiwan global global global - 13 International Local Turkey global global global International Local	globalization 37 96 Location worldwide mon-worldwide	visibility Avards visibility Awards visibility score	Sweden plobal non- plobal plobal International local Thailand global global jobal global global global jobal global sternational local jobal sternational local jobal sternational sternational sternational sternational sternational sternational sternational sternational sternational sternational sternational sternational sternational sternational sternational sternational sternational sternational sternational sternational sternational sterna	globalization	Avishility stores access a second and a second access a second	global gl	globalizz percent Loc worldwide globalizz percent Loc worldwide 7 0 globalizz percent Loc worldwide 6 globalizz percent Loc worldwide	
Awards visibility Awards visibility score Awards visibility score	Spain global global global 14.22 13 International local Taiwan Global global global - 13 International local Turkey global global global International local	globalization 37 96 100 1 1 100 1 1 100 1 1	Avarde visibility Avards visibility Avards visibility Avards visibility Avards Score	Sweden global non- global plobal Toternational local	globalization 96 Location worldwide mon- percentage 96 Location 0 globalization 0 percentage 96 Location 0 1 1 1 0 0 globalization percentage 96 Location 0 6 0 1 (4*) globalization 0 percentage 96 Location 0 globalization 10 percentage 96 Location 0 globalization 0 percentage 96 Location 0	Score Avands visibility score access a score of the score	global global sphol global global global global global sphol global sphol global sphol global	globalizz percent Loc worldwide 6 0 globalizz percent Loc worldwide 7 0 globalizz percent Loc worldwide 6 0	
Awards vichility Awards vichility Awards score	Spain global global global 14.22 13 International local Taiwan global global global - 13 International local Turkey global global global 13.5 10 International local	globalization 37 96	visibility Avards visibility Awards visibility score	Sweden global non- global plobal 10 21 International local local local local local global global global global local local local local global global global global James	globalization S0 percentage %6 Location worldwide non-worldwide 1 1 0 0	Avishility stores access a second and a second access a second	global global sichal global global global global global global sichal global	globalizz percent Loc worldwide 6 0 globalizz percent Loc worldwide 7 0 globalizz percent Loc worldwide 6 0	
Awards visibility Awards visibility score Awards visibility score	Spain global global global 14.22 13 International local Taiwan global global International Iocal Turkey global global International Iocal Turkey global global international international	globalization 37 96 Location	Avarde visibility Avards visibility Avards visibility Avards visibility Avards Score	Sweden global non- global plobal 10 21 International local local local global global global global global local local local global global Ukrain global scal global global scal global global global scal global global scal global global global scal global global scal global global	globalization 96 Location worldwide mon- percentage 96 Location 0 globalization 0 percentage 96 Location 0 1 1 1 0 0 globalization percentage 96 Location 0 6 0 1 (4*) globalization 0 percentage 96 Location 0 globalization 10 percentage 96 Location 0 globalization 0 percentage 96 Location 0	Score Avands visibility score access a score of the score	global global speak global global global global global global speak gl	globalizz percent Loc worldwide globalizz percent Loc worldwide globaliz globaliz globaliz globaliz percent Loc worldwide 6 0 globaliz Loc worldwide	

Figure 3. (Continues...) Analysis of the Relationship Between the Globalization and the Visibility After 1985. (*No awards.)

Finally, when the relationship between globalization and visibility was examined, the companies with the highest visibility in Archdaily belonged to Norway with a visibility score of 51.33. The rate of globalization was 40%. The UK had a lower visibility score (41.8) than Norway, with a globalization rate of 54%. In Japan, which had a higher visibility score (43.06) than the United Kingdom, globalization was determined as 19%. In South Africa, with a high visibility score (43) and 100% globalization, only SAOTA was listed on Archdaily. (Table 5).

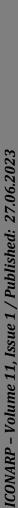




Table 5. Globalization percentages, visibility scores, and their levels summary table

Country		Globalization Level	Archd	aily-Vi Score	Visibility Level	
			global non- global			
Argentina	0%	Low (0.00)	-	14	14	Low (1.19)
Australia	4%	Low (0.20)	15.5	16.09	31.59	Medium (2.68)
Austria	20%	Low (0.99)	13	14.8	27.8	Medium (2.36)
Belgium	0%	Low (0.00)	-	14.4	14.4	Low (1.22)
Brazil	18%	Low (0.89)	17.33	14	31.33	Medium (2.66)
Canada	7%	Low (0.35)	10	16.07	26.07	Medium (2.21)
Chile	0%	Low (0.00)	-	11.6	11.6	Low (0.98)
China	11%	Low (0.54)	19.75	15.93	35.68	Medium (3.03)
Colombia	0%	Low (0.00)	-	17	17	Low (1.44)
Costa Rika	0%	Low (0.00)	-	16	16	Low (1.36)
Crotia	0%	Low (0.00)	-	15	15	Low (1.27)
Czech Republic	0%	Low (0.00)	-	10	10	Low (0.85)
Denmark	55%	Medium (2.71)	24.8	14.75	39.55	High (3.36)
Ecuador	0%	Low (0.00)	-	10	10	Low (0.85)
Finland	0%	Low (0.00)	-	17	17	Low (1.44)
France	23%	Low (1.13)	10.8	12.88	23.68	Low (2.01)
Germany	75%	High (3.70)	28.5	12.5	41	High (3.48)
Greece	0%	Low (0.00)	-	11	11	Low (0.93)
Iceland	0%	Low (0.00)	-	10	10	Low (085)
India	0%	Low (0.00)	-	12.69	12.69	Low (1.08)
Ireland	0%	Low (0.00)	-	11	11	Low (0.93)
Israel	0%	Low (0.00)	-	38	38	High (3.23)
Italy	40%	Medium (1.97)	13	17.33	30.33	Medium (2.57)
Japan	19%	Low (0.94)	27.66	15.4	43.06	High (3.66)
Latvia	0%	Low (0.00)	-	10	10	Low (0.85)
Lithuania	0%	Low (0.00)	-	13	13	Low (1.10)
Luxembourg	0%	Low (0.00)	-	10	10	Low (0.85)
Mexico	21%	Low (1.04)	14.66	12.72	27.38	Medium (2.32)
New Zeland	0%	Low (0.00)	-	16.66	16.66	Low (1.41)
Norwey	40%	Medium (1.97)	33	18.33	51.33	High (4.36)
Poland	50%	Medium (2.47)	16	14	30	Medium (2.55)
Portugal	8%	Low (0.39)	17	15.36	32.36	Medium (2.75)
Russia	0%	Low (0.00)	-	16.66	16.66	Low (1.41)
Singapore	17%	Low (0.84)	12	29.4	41.4	High (3.51)
Slovenia	40%	Medium (1.97)	22.5	11.33	33.83	Medium (2.87)
South Africa	100%	High (4.93)	43	-	43	High (3.65)

DOI: 10.15320/ICONARP.2023.251

Country		Globalization Level				Visibility Level
			global	non- global	total	
South Korea	12%	Low (0.59)	21	14	35	Medium (2.97)
Spain	37%	Medium (1.83)	14.22	13	27.22	Medium (2.31)
Sweden	50%	Medium (2.47)	10	21	31	Medium (2.63)
Switzerland	46%	Medium (2.27)	13.16	11.42	24.58	Medium (2.09)
Taiwan	0%	Low (0.00)	-	13	13	Low (1.10)
Thailand	0%	Low (0.00)	-	12.54	12.54	Low (1.06)
The Netherlands	39%	Medium (1.92)	19.42	12	31.42	Medium (2.67)
Turkey	67%	High (3.31)	13.5	10	23.5	Low (1.99)
Ukrain	0%	Low (0.00)	-	13.33	13.33	Low (1.13)
United Kingdom	54%	Medium (2.66)	17	24.8	41.8	High (3.55)
United States	40%	Medium (1.97)	14.53	14	28.53	Medium (2.42)
Uruguay	100%	High (4.93)	14	-	14	Low (1.19)
Vietnam	0%	Low (0.00)	-	18.63	18.63	Low (1.58)

In Figure 4, the graphic version of Table 5 is seen. The graph showed the total globalization and visibility levels of companies in 49 countries. Norway had the highest level of visibility at the medium globalization level. Israel, marked as a low level of globalization with a globalization rate of 0.00, had a high level of visibility. Uruguay had a high level of globalization and low visibility. Out of 49 countries, 29 had a globalization rate of 0.00. Moreover, 92 percent of low visibility countries were also at a low globalization level, and eight percent were at a high globalization level. There was no medium level of globalization. Half of the countries with medium visibility had a medium level of globalization, and the other half had a low level of globalization. Of the countries with high visibility, 25 percent had a high level of globalization, 37.5 percent had a medium globalization level, and 37.5 percent have a low level of globalization. The graph shows that there was not an entirely homogeneous distribution between globalization and visibility.

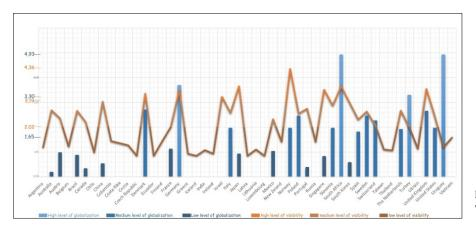


Figure 4. Globalization-visibility levels graph



CONCLUSIONS

We live in a global world where everyone and everything can be seen in terms of information, politics, economy, architecture, and daily life. This global world causes the (false) perception that everything visible is global. This research showed that the relationship between visibility and globality was non-linear. There was not always a linear relationship between them. Because of such variability, visibility could not be expected to be a globalization strategy. Visibility scores and globalization percentages also showed no homogeneous globalization distribution worldwide (Figure 5).

It was thought within this study that architectural firms underwent a similar change according to their foundation years, based on the fact that globalization has expanded/accelerated very much with the Internet. However, in this study, which was limited to Archdaily, it was determined that companies established before the Internet revolution were more globalized than companies established after the Internet revolution, and the reason can be explained as follows: firms founded before 1985, which increased their capital in the process, might have grown more. Since every people and organization have adapted to the Internet, being established before or after the Internet may not make a dramatic difference. The rate of globalization of younger companies may also increase day by day. As understood from the result, companies provide most of the globalization strategies. In addition, it was revealed that the globalization characteristics used in the research are the characteristics of the companies that were established and globalized after the Internet revolution.

The global world is exposed to many flows. One of the flows affecting architecture is the information flow obtained through the Internet. Architecture, which adapts to emerging flows, is increasingly globalizing. It is safe to state that all architectural firms researched in this article are candidates for globalization. Updating themselves by considering the identified strategies will grow their economy and increase diversity in architecture. If the ability to develop projects in different geographies and have a global economy were valid for all the companies researched, architecture would become more vocal and richer than today. Globality can create sameness and similarity in different areas. However, by the nature of architecture, successful ones are original ideas. Considering that globalizing companies win awards on an international scale, architecture will not become the same in a fully globalized environment but will diversify. Future studies may investigate how globalization affects the architectural thoughts and designs of globalized architectural firms in contemporary architecture.



ACKNOWLEDGEMENTS

We would especially like to thank Prof. Dr Ali Cengizkan and Prof. Dr Nazan Kırcı for their valuable contributions to this study. We would also like to thank Emre Teberik for proofreading the manuscript.

REFERENCES

- Architizer A+Awards, (2022). Retrieved from URL https://www.architizerawards.com/a/page/judging/judging-process-criteria (September 27, 2022)
- BIG. (2021). 'COP 2020 Global Compact BIG-Bjarke Ingels Group', 2020 United Global Compact. Retrieved from URL https://unglobalcompact.org/participation/report/cop/active/4460 79.
- Calhoun, C. (2018). Küreselleşmeye direnmek mi yoksa ona şekil vermek mi?, In M. Armağan (Eds.). *Küresel Kuşatma Karşısında İnsan*. İstanbul: Kertebe.
- Cambridge Dictionary, (2022). Retrieved from URL https://dictionary.cambridge.org/dictionary/english/globalization (September 18, 2022)
- Castells, M. (2010). *The Rise of the Network Society*. U.K: Wiley-Blackwell. Cimadomo, G., García Rubio, R., & Shahdadpuri Aswani, V. (2018). Towards a new Architectural History for a digital age. Archdaily as a dissemination tool for architectural knowledge. Paper presented at the III. International Conference on Architectural Design and Criticism.
- Foucault, (1994b). Özne ve İktidar. İstanbul: Ayrıntı Yayınları.
- Giddens, A. (1990). *The Consequences of Modernity*. Cambridge: Polity Press.
- GMP, (2022). Retrieved from URL https://www.gmp.de/de/aktuelles/43/videos/ (September 18, 2022)
- Jacobs, J. (1969). The Economy of Cities. New York: Vintage.
- Knox, P. L., & Taylor, P. J. (1995). *World Cities in a World System*. Cambridge: CUP.
- Knox, P. L., Taylor, P. J. (2005). Toward a geography of the globalization of architecture office networks. *Journal of Architectural Education*. 58 (3), 23-32 Retrieved from URL http://www.jstor.com/stable/40480552
- Legorreta, (2022). Retrieved from URL https://www.legorreta.mx/es/noticias-MULT (September 18, 2022)
- Mennan, Z. (1999). Geri-dönüşümlü bir tema: Mimarlığın 'asal' sorunu. Mimarlık, 289, 36-37.
- Online Etymology Dictionary, (2022). Retrieved from URL https://www.etymonline.com/word/globalization#etymonline_v_29 920 (September 18, 2022)
- Oxford Learner's Dictionaries, (2022). Retrieved from URL

ICONARP – Volume 11, Issue 1 / Published: 27.06.2023



- https://www.oxfordlearnersdictionaries.com (September 18, 2022)
- Petit, B. C., & Infante, T. E. (2020). ArchDaily and representations of domestic architecture in the era of digital platforms. *IAFOR Journal of Cultural Studies*, 5 (2).
- RIBA Awards, (2022). Retrieved from URL https://www.architecture.com/awards-and-competitions-landing%20page/awards/awards-entry-guidelines (September 18, 2022)
- Science Media Museum, (2020). Retrieved from URL https://www.scienceandmediamuseum.org.uk/objects-and-stories/short-history-internet (September 18, 2022)
- Snøhetta, (2022), Retrieved from URL https://snohetta.com/about (September 27, 2022)
- Studiomk27, (2022), Retrieved from URL https://studiomk27.com.br/contact/ (September 18, 2022)
- Souto de Mouro, (2011), Retrieved from URL https://www.pritzkerprize.com/laureates/2011 (September 18, 2022)
- Taylor, P. J. (2004). World City Network: A Global Urban Analysis. New York: Routledge.
- Urry, J. (1999). Mekânları Tüketmek, İstanbul: Ayrıntı Yayınları.
- The Britannica Dictionary, (2022), Retrieved from URL https://www.britannica.com/dictionary (September 18, 2022)
- Yirtici, H. (2002). Tüketimin Mekânsal Örgütlenmesinin İdeolojisi. (Ed. Nuray Togay) *Çağdaş Mimarlık Sorunları Dizisi 3 Mimarlık ve Tüketim,* İstanbul: Boyut Kitapları.

Resume

Gizem Özkan Üstün has been working as a research assistant in Gazi University Department of Architecture since 2014. She received her master's degree from Gazi University and is currently continuing her Ph.D. studies in the same institution. Her research interests are architectural design, design education, architectural theory, and philosophy.

Pinar Dinç Kalaycı is a professor of architecture working in the Department of Architecture, at Gazi University, Turkey. During her academic career, she acted as a visiting instructor in Belgium, Rome and Ljubljana as she also appeared as a jury member in World Architecture Festivals. She coordinates Studio Think Imagine, one of the vertical design studios of the Institute; the studio's students received several prizes in architectural design student competitions. Criticism of architecture, education of the architect, user satisfaction in buildings, architectural programming, and professional/student competitions in architecture are among her topics of interest and publication.